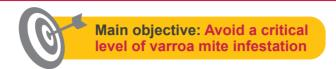
Anatomy of a Varroa EasyCheck®

Why and how to monitor my hives?

VARROA MONITORING

3 monitoring methods reunited in the same tool!





TIME OF MONITORING	OBJECTIVE
Early spring	Early detection makes it possible to plan effectively and assess the timing for an early springtime treatment without honey supers.
During / after pollination or honey flow*	Detect a massive Varroa build-up and plan possible intermittent treatment between honey flows.
Late Summer / Early Autumn	Choose the best-suited Autumn treatment depending on the level of infestation. This check is really important, as it will help you to compare the infestation rate before/after treatment, and thus the efficacy of your mite treatment.
Late Autumn	Ensure effectiveness of autumn treatment and assess the need for additional treatment in winter (when brood is absent) or early next spring.

^{*}Particularly in areas where there are large number of hives belonging to different beekeepers.

TIME OF THE YEAR	INFESTATION LEVEL
Early spring	≥ 1%
Between two honey flows	> 2 %
End of season: Autumn (before treatment)	> 3 %
Late Autumn (after treatment)	≥ 2 %

Treatment required!

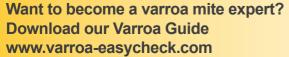
DID YOU KNOW? A 3% infestation can cut honey yield by up to 13 kilos/year (28 pounds). Varroa infestation does not only impact the health, but also the hive productivity.

¹ Maisonnasse, et al, 2014. A study conducted by INRA found that a 3% Varroa infestation cuts honey production by 5 kilos (11 lbs) of lavender honey per flow, or as much as 13 kilos (28 lbs) per year.

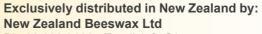


www.varroa-easycheck.com









Ph: 03 693 9189 - Email: info@beeswax.co.nz www.beeswax.co.nz







POWDERED SUGAR ROLL



Alcohol wash consists of immersing a sample of bees into alcohol and then gently shaking the EasyCheck to detach the phoretic mites so they can be counted.



Fast, easy and inexpensive.
 The liquid can be re-used for up to 10 counts.

1 - Honey Bee Health Coalition - Tools for Varroa Management 7th edition, Page 7

2 - Efficiency of Varroa monitoring methods, the benefits of standardized monitoring devices.

Ludovic de Feraudy, Dr. Ulrike Marsky& Ph.D. Jiri Danihlik. - Apimondia 2019 proceeding.

 The most consistent in terms of delivering accurate results. Recognised as the most accurate, reliable, and economical option for beekeepers.¹⁻²

ALCOHOL WASH

With this method, the bees are rolled with powdered sugar, causing the mites to separate from the bees. The EasyCheck is then gently shaken, causing the sugar and the mites to pass through the white basket's holes.



- · Inexpensive.
- · Keeps the sample of bees alive.



The monitoring result may vary depending on the experience of use and air humidity (agglomeration of sugar).

In the CO_2 method, bees and mites are rendered unconscious by exposure to carbon dioxide gas. The sample of anesthetised bees is then gently shaken in the EasyCheck, causing the mites to fall from the bees.



- Fast.
- Keeps the sample of bees alive.
- Research conducted in Europe indicates results similar in accuracy to alcohol wash.¹



Requires the purchase of the Varroa
EasyCheck Injector + CO₂ cartridges refills.

 Efficiency of Varroa monitoring methods, the benefits of standardized monitoring devices. Ludovic de Feraudy, Dr. Ulrike Marsky & Ph.D. Jiri Danihlik. - Apimondia 2019 proceeding











ON WWW.VARROA-EASYCHECK.COM